


Lecture #20: Caches 1



2005-07-25



Andy Carle

Review : Pipelining

- Pipeline challenge is hazards
 - Forwarding helps w/many data hazards
 - Delayed branch helps with control hazard in our 5 stage pipeline
 - Data hazards w/Loads \Rightarrow Load Delay Slot
 - Interlock ⇒ "smart" CPU has HW to detect if conflict with inst following load, if so it stalls
- More aggressive performance:
 - Superscalar (parallelism)
 - Out-of-order execution



Big Ideas so far

- 15 weeks to learn big ideas in CS&E
 - Principle of abstraction, used to build systems as layers
 - Pliable Data: a program determines what it is
 - Stored program concept: instructions just data
 - Compilation v. interpretation to move down layers of system
 - Greater performance by exploiting parallelism (pipeline)
 - Principle of Locality, exploited via a memory hierarchy (cache)
 - Principles/Pitfalls of Performance Measurement



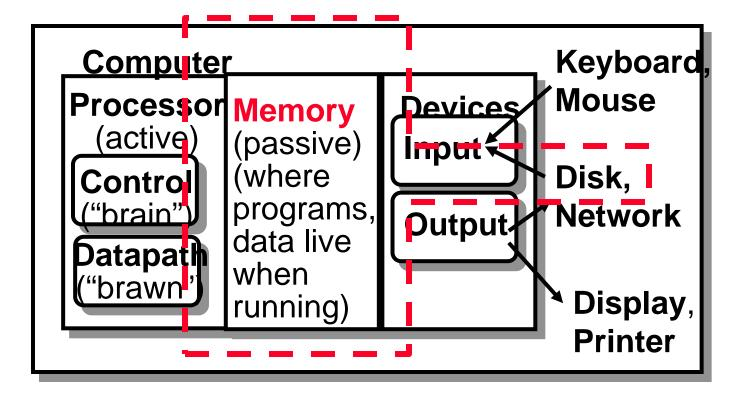
Where are we now in 61C?

Architecture! (aka "Systems")

- CPU Organization
- Pipelining
- Caches
- Virtual Memory
- •1/0
- Networks
- Performance

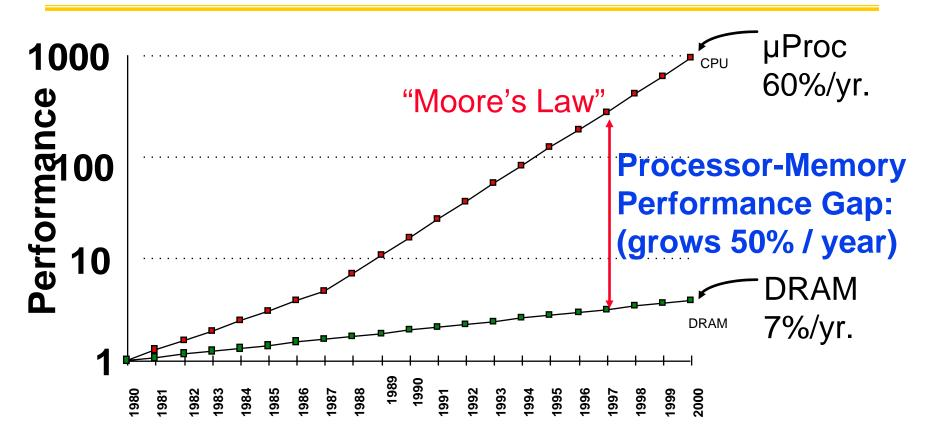


The Big Picture





What's the Problem?



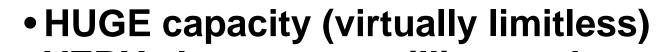
- 1989 first Intel CPU with cache on chip
- 1998 Pentium III has two levels of cache on chip



Memory Hierarchy (1/3)

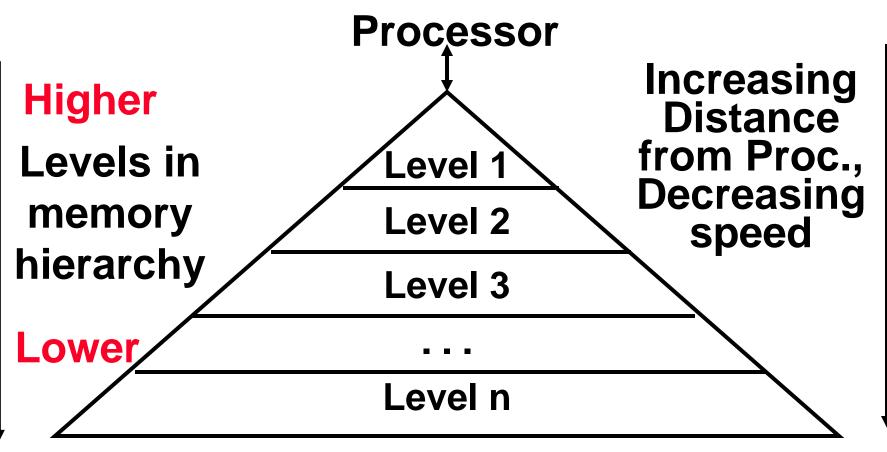
Processor

- executes instructions on order of nanoseconds to picoseconds
- holds a small amount of code and data in registers
- Memory
 - More capacity than registers, still limited
 - Access time ~50-100 ns
- Disk



• VERY slow: runs ~milliseconds

Memory Hierarchy (2/3)



Size of memory at each level As we move to deeper levels the latency goes up and price per bit goes down. Q: Can \$/bit go up as move deeper? A Carle. Summer 2005 © UCB

Memory Hierarchy (3/3)

- If level closer to Processor, it must be:
 - smaller
 - faster
 - subset of lower levels (contains most recently used data)
- Lowest Level (usually disk) contains all available data
- Other levels?



Memory Caching

- We've discussed three levels in the hierarchy: processor, memory, disk
- Mismatch between processor and memory speeds leads us to add a new level: a memory cache
- Implemented with SRAM technology: faster but more expensive than DRAM memory.
 - "S" = Static, no need to refresh, ~10ns
 - "D" = Dynamic, need to refresh, ~60ns
 - arstechnica.com/paedia/r/ram_guide/ram_guide.part1-1.html



Memory Hierarchy Analogy: Library (1/2)

- You're writing a term paper (Processor) at a table in Doe
- **Doe** Library is equivalent to <u>disk</u>
 - essentially limitless capacity
 - very slow to retrieve a book
- Table is <u>memory</u>
 - smaller capacity: means you must return book when table fills up
 - easier and faster to find a book there once you've already retrieved it



Memory Hierarchy Analogy: Library (2/2)

- Open books on table are <u>cache</u>
 - smaller capacity: can have very few open books fit on table; again, when table fills up, you must close a book
 - much, much faster to retrieve data
- Illusion created: whole library open on the tabletop
 - Keep as many recently used books open on table as possible since likely to use again
 - Also keep as many books on table as possible, since faster than going to library



Memory Hierarchy Basis

- Disk contains everything.
- When Processor needs something, bring it into to all higher levels of memory.
- Cache contains copies of data in memory that are being used.
- Memory contains copies of data on disk that are being used.
- Entire idea is based on <u>Temporal</u> <u>Locality</u>: if we use it now, we'll want to use it again soon (a Big Idea)



Cache Design

- How do we organize cache?
- Where does each memory address map to?

(Remember that cache is subset of memory, so multiple memory addresses map to the same cache location.)

- How do we know which elements are in cache?
- How do we quickly locate them?



We are now going to stop for ~5 minutes. During this time, your goal is to (by yourself) come up with a potential exam exercise covering the topic of <u>MIPS Pseudo-Instructions or</u> <u>CALL</u>. Make it as much like a real exam question as possible.

After this five minutes, you will explain your question to a small group and work through how you would go about solving it. I'll call on some random samples for the full class.



Administrivia

- HW6 Due Tuesday
- HW7 Out Tomorrow, Due Sunday

- Midterm 2:
 - Friday, 11:00am 2:00pm
 - 306 Soda (HP Auditorium)
 - Conflicts, DSP, &&|| terrified about the drop deadline: Contact Andy ASAP

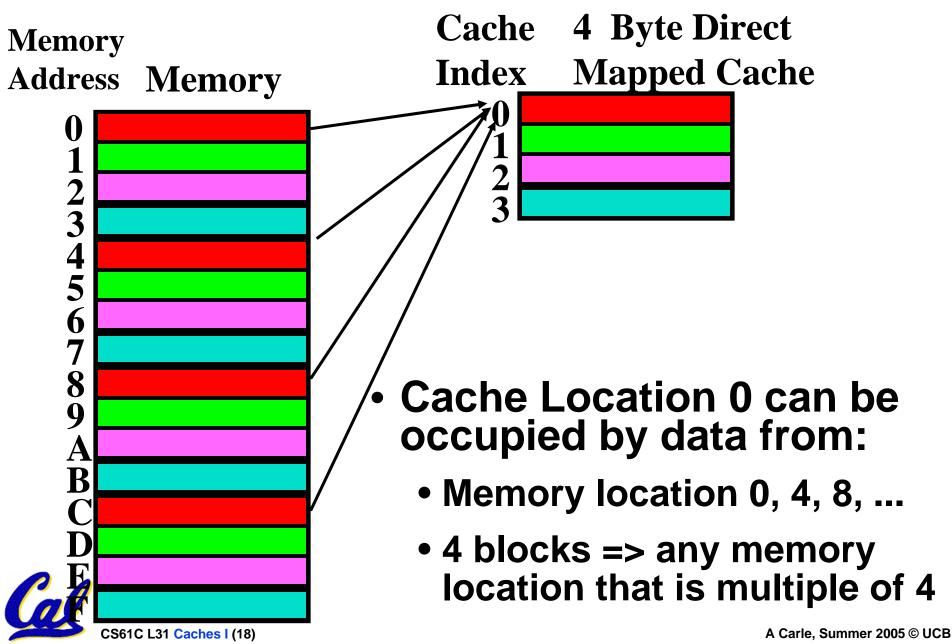


Direct-Mapped Cache (1/2)

- In a <u>direct-mapped cache</u>, each memory address is associated with one possible <u>block</u> within the cache
 - Therefore, we only need to look in a single location in the cache for the data if it exists in the cache
 - Block is the unit of transfer between cache and memory



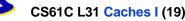
Direct-Mapped Cache (2/2)



Issues with Direct-Mapped

- Since multiple memory addresses map to same cache index, how do we tell which one is in there?
- What if we have a block size > 1 byte?
- Answer: divide memory address into three fields

tttttttttttttt	iiiiiiiii	0000
tag	index	byte
to check	to	offset
if have	select	within
correct block	block	block



Direct-Mapped Cache Terminology

- All fields are read as unsigned integers.
- Index: specifies the cache index (which "row" of the cache we should look in)
- Offset: once we've found correct block, specifies which byte within the block we want

 Tag: the remaining bits after offset and index are determined; these are used to distinguish between all the memory addresses that map to the same location



Caching Terminology

- When we try to read memory, 3 things can happen:
- 1. cache hit:

cache block is valid and contains proper address, so read desired word

2. <u>cache miss</u>:

nothing in cache in appropriate block, so fetch from memory

3. <u>cache miss, block replacement</u>: wrong data is in cache at appropriate block, so discard it and fetch desired data from memory (cache always copy)



Direct-Mapped Cache Example (1/3)

- Suppose we have a 16KB of data in a direct-mapped cache with 4 word blocks
- Determine the size of the tag, index and offset fields if we're using a 32-bit architecture
- Offset
 - need to specify correct byte within a block
 - block contains 4 words

= 16 bytes

• need <u>4 bits</u> to specify correct byte



Direct-Mapped Cache Example (2/3)

- Index: (~index into an "array of blocks")
 - need to specify correct row in cache
 - cache contains 16 KB = 2¹⁴ bytes
 - block contains 2⁴ bytes (4 words)
 - # blocks/cache
 - = <u>bytes/cache</u> bytes/block
 - = <u>2¹⁴ bytes/cache</u> 2⁴ bytes/block
 - = 2¹⁰ blocks/cache
 - need <u>10 bits</u> to specify this many rows



Direct-Mapped Cache Example (3/3)

- Tag: use remaining bits as tag
 - tag length = addr length offset index
 = 32 4 10 bits
 = 18 bits
 - so tag is leftmost <u>18 bits</u> of memory address
- Why not full 32 bit address as tag?
 - All bytes within block need same address (4b)
 - Index must be same for every address within a block, so it's redundant in tag check, thus can leave off to save memory (here 10 bits)



- A. Mem hierarchies were invented before 1950. (UNIVAC I wasn't delivered 'til 1951)
- B. If you know your computer's cache size, you can often make your code run faster.
- C. Memory hierarchies take advantage of spatial locality by keeping the most recent data items closer to the processor.



Peer Instruction Answer

- A. "We are...forced to recognize the possibility of constructing a hierarchy of memories, each of which has greater capacity than the preceding but which is less accessible." von Neumann, 1946
- B. Certainly! That's call "tuning"
- **C.** "Most Recent" items \Rightarrow <u>Temporal</u> locality
- A. Mem hierarchies were invented before 1950. (UNIVAC I wasn't delivered 'til 1951)
- B. If you know your computer's cache size, you can often make your code run faster.
- C. Memory hierarchies take advantage of spatial locality by keeping the most recent data items closer to the processor.



And in conclusion...

- We would like to have the capacity of disk at the speed of the processor: unfortunately this is not feasible.
- So we create a memory hierarchy:
 - each successively lower level contains "most used" data from next higher level
 - exploits temporal locality
 - do the common case fast, worry less about the exceptions (design principle of MIPS)

Locality of reference is a Big Idea

