EECS 40 Spring 2003 Lecture 7

S. Ross and W. G. Oldham

EECS 40 Spring 2003 Lecture 7

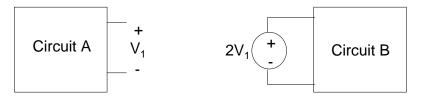
Copyright, Regents University of California

S. Ross and W. G. Oldham

# DEPENDENT VOLTAGE AND CURRENT SOURCES

A linear dependent source is a voltage or current source that depends linearly on some other circuit current or voltage.

Example: You watch a certain voltmeter  $V_1$  and manually adjust a voltage source  $V_s$  to be 2 times this value. This constitutes a voltage-dependent voltage source.



This is just a manual example, but we can create such dependent sources electronically.

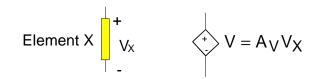
We will create a new symbol for dependent sources.

## DEPENDENT VOLTAGE AND CURRENT SOURCES

Copyright, Regents University of California

We can have voltage or current sources depending on voltages or currents elsewhere in the circuit.

Here, the voltage V provided by the dependent source (right) is proportional to the voltage drop over Element X. The dependent source does not need to be attached to the Element X in any way.



A diamond-shaped symbol is used for dependent sources, just as a reminder that it's a dependent source.

Circuit analysis is performed just as with independent sources.

Copyright, Regents University of California

S. Ross and W. G. Oldham

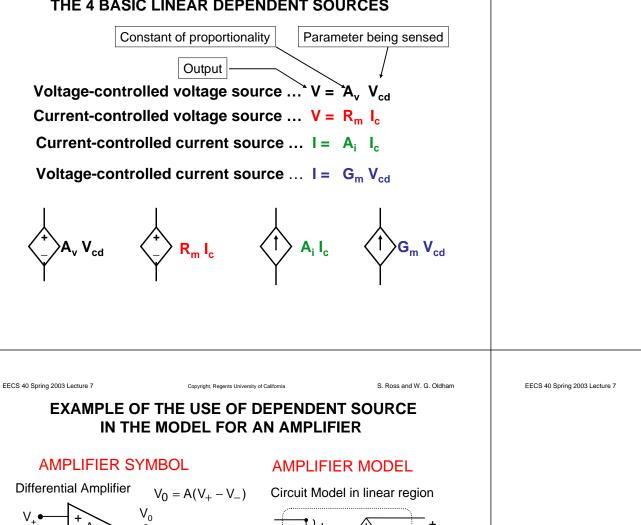


 $V_0$  depends only on input  $(V_1 - V_2)$ 

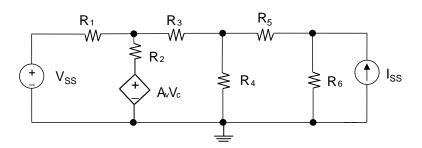
This model when used correctly mimics the behavior of an amplifier but omits the complication of the many transistors

We will learn more about the amplifier next week.

and other components.



## NODAL ANALYSIS WITH DEPENDENT SOURCES



EECS 40 Spring 2003 Lecture 7

Copyright, Regents University of California

S. Ross and W. G. Oldham

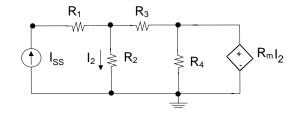
#### EECS 40 Spring 2003 Lecture 7

ure 7

Copyright, Regents University of California

S. Ross and W. G. Oldham

## NODAL ANALYSIS WITH DEPENDENT SOURCES



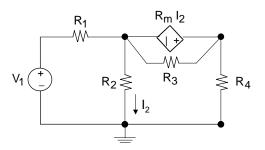
S. Ross and W. G. Oldham

Copyright, Regents University of California

Copyright, Regents University of California

S. Ross and W. G. Oldham

#### ANOTHER EXAMPLE





#### INTUITION

- A dependent source is like a "krazy resistor", except its voltage (current) depends on a different current (voltage).
- If the controlling voltage or current is zero, the dependent voltage source will have zero voltage (and the dependent current source will have zero current).
- There must be independent sources in the circuit for nonzero voltages or currents to happen!
- Math explanation: Node voltage analysis leads to

# Ax = b

The A matrix is nonsingular for real circuits, and is made of resistor values and dependent source parameters. The b vector is made of independent voltage & current source values. If b is zero and A is nonsingular, the solution must be zero!