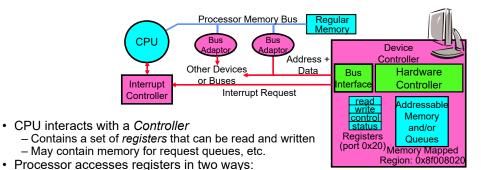
CS162 Operating Systems and Systems Programming Lecture 20

Device Drivers, Storage Devices, Performance

April 4th, 2023 Prof. John Kubiatowicz http://cs162.eecs.Berkeley.edu

Recall: How does the Processor Talk to the Device?



4/4/2023 Kubiatowicz CS162 © UCB Spring 2023 Lec 20.2

Recall: Example Memory-Mapped Display Controller

- Memory-Mapped:
 - Hardware maps control registers and display memory into physical address space
 - » Addresses set by HW jumpers or at boot time
 - Simply writing to display memory (also called the "frame buffer") changes image on screen
 - » Addr: 0x8000F000 0x8000FFFF
 - Writing graphics description to cmd gueue
 - » Say enter a set of triangles describing some scene
 - » Addr: 0x80010000 0x8001FFFF
 - Writing to the command register may cause on-board graphics hardware to do something
 - » Say render the above scene
 - » Addr: 0x0007F004
- Can protect with address translation

0x80020000

Ox80010000

Ox8000F000

Ox0007F004
Ox0007F004
Ox0007F000

Physical
Address
Space

Lec 20

Recall: Transferring Data To/From Controller

- Programmed I/O:
 - Each byte transferred via processor in/out or load/store
 - Pro: Simple hardware, easy to program

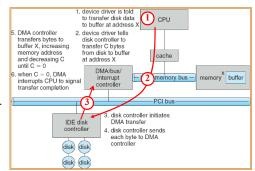
- Port-Mapped I/O: in/out instructions

» Example from the Intel architecture; out 0x21,AL

» Registers/memory appear in physical address space
 » I/O accomplished with load and store instructions

Memory-mapped I/O: load/store instructions

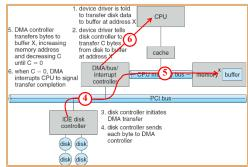
- Con: Consumes processor cycles proportional to data size
- Direct Memory Access:
 - Give controller access to memory bus
 - Ask it to transfer data blocks to/from memory directly
- Sample interaction with DMA controller (from OSC book):



4/4/2023 Kubiatowicz CS162 © UCB Spring 2023 Lec 20.3 4/4/2023 Kubiatowicz CS162 © UCB Spring 2023 Lec 20.4

Recall: Transferring Data To/From Controller

- · Programmed I/O:
 - Each byte transferred via processor in/out or load/store
 - Pro: Simple hardware, easy to program
 - Con: Consumes processor cycles proportional to data size
- Direct Memory Access:
 - Give controller access to memory bus
 - Ask it to transfer data blocks to/from memory directly
- Sample interaction with DMA controller (from OSC book):



4/4/2023 Kubiatowicz CS162 © UCB Spring 2023

Recall: I/O Device Notifying the OS

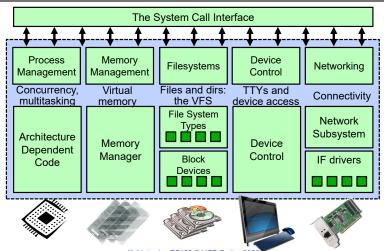
- The OS needs to know when:
 - The I/O device has completed an operation
 - -The I/O operation has encountered an error
- I/O Interrupt:
 - Device generates an interrupt whenever it needs service
 - Pro: handles unpredictable events well
 - Con: interrupts relatively high overhead
- Polling:
 - -OS periodically checks a device-specific status register
 - » I/O device puts completion information in status register
 - Pro: low overhead
 - -Con: may waste many cycles on polling if infrequent or unpredictable I/O operations

Kubiatowicz CS162 © UCB Spring 2023

Lec 20.6

- Actual devices combine both polling and interrupts
 - For instance High-bandwidth network adapter:
 - » Interrupt for first incoming packet
 - » Poll for following packets until hardware queues are empty

Kernel Device Structure



Recall: Device Drivers

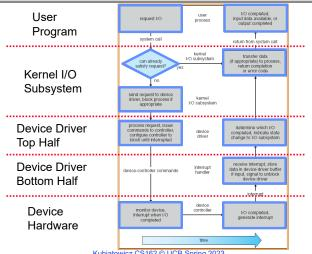
- Device Driver: Device-specific code in the kernel that interacts directly with the device hardware
 - Supports a standard, internal interface
 - Same kernel I/O system can interact easily with different device drivers
 - Special device-specific configuration supported with the ioctl() system call
- Device Drivers typically divided into two pieces:
 - Top half: accessed in call path from system calls
 - » implements a set of standard, cross-device calls like open(), close(), read(),
 write(), ioctl(), strategy()
 - » This is the kernel's interface to the device driver
 - » Top half will start I/O to device, may put thread to sleep until finished
 - Bottom half: run as interrupt routine
 - » Gets input or transfers next block of output
 - » May wake sleeping threads if I/O now complete

4/4/2023 Kubiatowicz CS162 © UCB Spring 2023 Lec 20.7 4/4/2023 Kubiatowicz CS162 © UCB Spring 2023 Lec 20.8

Lec 20.5

4/4/2023

Recall: Life Cycle of An I/O Request



4/4/2023 Kubiatowicz CS162 © UCB Spring 2023

The Goal of the I/O Subsystem

- Provide Uniform Interfaces, Despite Wide Range of Different Devices
 - This code works on many different devices:

```
FILE fd = fopen("/dev/something", "rw");
for (int i = 0; i < 10; i++) {
  fprintf(fd, "Count %d\n", i);
close(fd);
```

- Why? Because code that controls devices ("device driver") implements standard interface
- We will try to get a flavor for what is involved in actually controlling devices in rest of lecture
 - Can only scratch surface!

Kubiatowicz CS162 © UCB Spring 2023 Lec 20.10

Want Standard Interfaces to Devices

- Block Devices: e.g. disk drives, tape drives, DVD-ROM
 - Access blocks of data
 - Commands include open(), read(), write(), seek()
 - Raw I/O or file-system access
 - Memory-mapped file access possible
- Character Devices: e.g. keyboards, mice, serial ports, some USB devices
 - Single characters at a time
 - Commands include get(), put()
 - Libraries layered on top allow line editing
- Network Devices: e.g. Ethernet, Wireless, Bluetooth
 - Different enough from block/character to have own interface
 - Unix and Windows include socket interface
 - » Separates network protocol from network operation
 - » Includes select() functionality
 - Usage: pipes, FIFOs, streams, queues, mailboxes

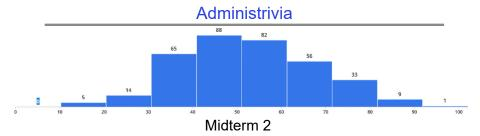
How Does User Deal with Timing?

- · Blocking Interface: "Wait"
 - When request data (e.g. read() system call), put process to sleep until data is ready
 - When write data (e.g. write() system call), put process to sleep until device is ready for data
- Non-blocking Interface: "Don't Wait"
 - Returns quickly from read or write request with count of bytes successfully transferred
 - Read may return nothing, write may write nothing
- Asynchronous Interface: "Tell Me Later"
 - When request data, take pointer to user's buffer, return immediately; later kernel fills buffer and notifies user
 - When send data, take pointer to user's buffer, return immediately; later kernel takes data and notifies user

4/4/2023 Kubiatowicz CS162 © UCB Spring 2023 Lec 20.11 4/4/2023 Kubiatowicz CS162 © UCB Spring 2023 Lec 20.12

Lec 20.9

4/4/2023



- Midterm 2 has been graded (before Spring break)
 - Statistics: Min: 10.5, Max: 93.7, Mean: 52.38, Std Dev: 14.9
 - Final regrade requests are due tomorrow
- Project 2: Due tomorrow!
- Homework 5: Released today!
- Midterm 3: April 27th
- Special Topics Lecture: May 2nd
 - Topics requested by you...!


4/4/2023 Kubiatowicz CS162 © UCB Spring 2023

Storage Devices

- · Magnetic disks
 - Storage that rarely becomes corrupted
 - Large capacity at low cost
 - Block level random access (except for SMR later!)
 - Slow performance for random access
 - Better performance for sequential access
- Flash memory
 - Storage that rarely becomes corrupted
 - Capacity at intermediate cost (5-20x disk)
 - Block level random access
 - Good performance for reads; worse for random writes
 - Erasure requirement in large blocks
 - Wear patterns issue

4/4/2023 Kubiatowicz CS162 © UCB Spring 2023 Lec 20.14

Hard Disk Drives (HDDs)



http://www.storagereview.com/quide/





IBM/Hitachi Microdrive

Read/Write Head Side View

IBM Personal Computer/AT (1986) 30 MB hard disk - \$500 30-40ms seek time 0.7-1 MB/s (est.)

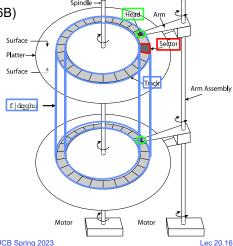
Lec 20.13

4/4/2023 Kubiatowicz CS162 © UCB Spring 2023

The Amazing Magnetic Disk

• Unit of Transfer: **Sector** (512B or 4096B)

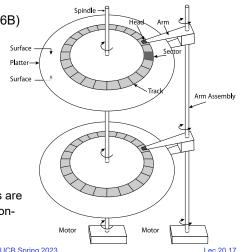
- Ring of sectors form a track
- Stack of tracks form a cylinder
- Heads position on cylinders



4/4/2023 Kubiatowicz CS162 © UCB Spring 2023 Lec 20.15

The Amazing Magnetic Disk

- Unit of Transfer: Sector (512B or 4096B)
 - Ring of sectors form a track
 - Stack of tracks form a cylinder
 - Heads position on cylinders
- Disk Tracks ~ 1µm (micron) wide
 - Wavelength of light is ~ 0.5µm
 - Resolution of human eye: 50μm
 - 100K tracks on a typical 2.5" disk
- · Separated by unused guard regions
 - Reduces likelihood neighboring tracks are corrupted during writes (still a small nonzero chance)



The Amazing Magnetic Disk

- Outside: More sectors per track, higher bandwidth

 Disk is organized into regions of tracks with same # of sectors/track

· Track length varies across disk

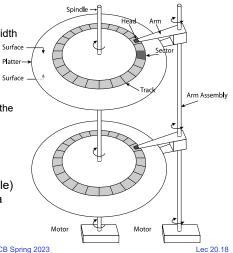
- Only outer half of radius is used

» Most of the disk area in the outer regions of the disk

OS Unit of Transfer: Block

- Typically more than one Sector
- Example: 4KB, 16KB
- Disks so big that some companies (like Google) reportedly only use part of disk for active data
 - Rest is archival data

4/4/2023



Track . Sector


Kubiatowicz CS162 © UCB Spring 2023

4/4/2023

Kubiatowicz CS162 © UCB Spring 2023

Shingled Magnetic Recording (SMR)

- Overlapping tracks yields greater density, capacity
- Restrictions on writing, complex DSP for reading



Magnetic Disk Performance

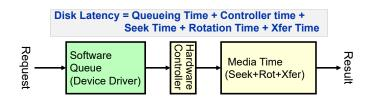
 Cylinders: all the tracks under the head at a given point on all surfaces

• Read/write data is a three-stage process:

- Seek time: position the head/arm over the proper cylinder

Rotational latency: wait for desired sector to rotate under r/w head

- Transfer time: transfer a block of bits (sector) under r/w head



4/4/2023 Kubiatowicz CS162 © UCB Spring 2023 Lec 20.19 4/4/2023 Kubiatowicz CS162 © UCB Spring 2023 Lec 20.20

Typical Numbers for Magnetic Disk

Parameter	Info/Range
Space/Density	Space: 18TB (Seagate), 9 platters, in 3½ inch form factor! Areal Density: ≥ 1 Terabit/square inch! (PMR, Helium,)
Average Seek Time	Typically 4-6 milliseconds
Average Rotational Latency	Most laptop/desktop disks rotate at 3600-7200 RPM (16-8 ms/rotation). Server disks up to 15,000 RPM. Average latency is halfway around disk so 4-8 milliseconds
Controller Time	Depends on controller hardware
Transfer Time	Typically 50 to 270 MB/s. Depends on: • Transfer size (usually a sector): 512B – 1KB per sector • Rotation speed: 3600 RPM to 15000 RPM • Recording density: bits per inch on a track • Diameter: ranges from 1 in to 5.25 in
Cost	Used to drop by a factor of two every 1.5 years (or faster), now slowing down

4/4/2023 Kubiatowicz CS162 © UCB Spring 2023 Lec 20.21

Disk Performance Example

- · Assumptions:
 - Ignoring queuing and controller times for now
 - Avg seek time of 5ms
 - 7200RPM ⇒ Time for rotation: 60000 (ms/min) / 7200(rev/min) = 8ms Avg time to find block = ½ × 8ms = 4ms
 - − Transfer rate of 50MByte/s, block size of 4Kbyte \Rightarrow 4096 bytes/50×10⁶ (bytes/s) = 81.92 × 10⁻⁶ sec \cong 0.082 ms for 1 sector
- Read block from random place on disk:
 - Seek (5ms) + Rot. Delay (4ms) + Transfer (0.082ms) = 9.082ms
 - Approx 9ms to fetch/put data: 4096 bytes/9.082×10⁻³ s \cong 451KB/s
- Read block from random place in same cylinder:
 - Rot. Delay (4ms) + Transfer (0.082ms) = 4.082ms
 - Approx 4ms to fetch/put data: 4096 bytes/4.082×10⁻³ s \cong 1.03MB/s
- · Read next block on same track:
 - Transfer (0.082ms): 4096 bytes/0.082×10⁻³ s \cong 50MB/sec
- Key to using disk effectively is to minimize seek and rotational delays

4/2023 Kubiatowicz CS162 © UCB Spring 2023

Lots of Intelligence in the Controller

- · Sectors contain sophisticated error correcting codes
 - Disk head magnet has a field wider than track
 - Hide corruptions due to neighboring track writes
- Sector sparing
 - Remap bad sectors transparently to spare sectors on the same surface
- Slip sparing
 - Remap all sectors (when there is a bad sector) to preserve sequential behavior
- Track skewing
 - Sector numbers offset from one track to the next, to allow for disk head movement for sequential ops

When is Disk Performance Highest?

Lec 20.22

- · When there are big sequential reads, or
- When there is so much work to do that they can be piggy backed (reordering queues—one moment)
- OK to be inefficient when things are mostly idle
- Bursts are both a threat and an opportunity
- <your idea for optimization goes here>
 - Waste space for speed?
- Other techniques:
 - Reduce overhead through user level drivers
 - Reduce the impact of I/O delays by doing other useful work in the meantime

4/4/2023 Kubiatowicz CS162 © UCB Spring 2023 Lec 20.23 4/4/2023 Kubiatowicz CS162 © UCB Spring 2023 Lec 20.24

Disk Scheduling (1/3)

• Disk can do only one request at a time; What order do you choose to do gueued requests?



- · FIFO Order
 - Fair among requesters, but order of arrival may be to random spots on the disk ⇒ Very long seeks
- · SSTF: Shortest seek time first
 - Pick the request that's closest on the disk
 - Although called SSTF, today must include rotational delay in calculation, since rotation can be as long as seek
 - Con: SSTF good at reducing seeks, but may lead to starvation



4/4/2023 Kubiatowicz CS162 © UCB Spring 2023

4/4/2023

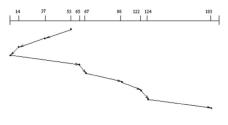
Lec 20.25

Disk Scheduling (2/3)

 Disk can do only one request at a time; What order do you choose to do queued requests?



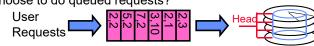
- SCAN: Implements an Elevator Algorithm: take the closest request in the direction of travel
 - No starvation, but retains flavor of SSTF



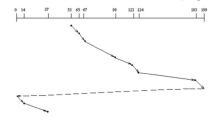
Kubiatowicz CS162 © UCB Spring 2023

Disk Scheduling (3/3)


 Disk can do only one request at a time; What order do you choose to do queued requests?



- C-SCAN: Circular-Scan: only goes in one direction
 - Skips any requests on the way back
 - Fairer than SCAN, not biased towards pages in middle



Example of Current HDDs





Lec 20.26

4/4/2023 Kubiatowicz CS162 © UCB Spring 2023 Lec 20.27 4/4/2023 Kubiatowicz CS162 © UCB Spring 2023 Lec 20.28

Solid State Disks (SSDs)

- 1995 Replace rotating magnetic media with non-volatile memory (battery backed DRAM)
- 2009 Use NAND Multi-Level Cell (2 or 3bit/cell) flash memory
 - Sector (4 KB page) addressable, but stores 4-64 "pages" per memory block
 - Trapped electrons distinguish between 1 and 0
- No moving parts (no rotate/seek motors)
 - Eliminates seek and rotational delay (0.1-0.2ms access time)
 - Very low power and lightweight
 - Limited "write cycles"
- · Rapid advances in capacity and cost ever since!






Lec 20.29

4/4/2023 Kubiatowicz CS162 © UCB Spring 2023

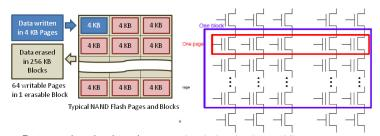
FLASH Memory



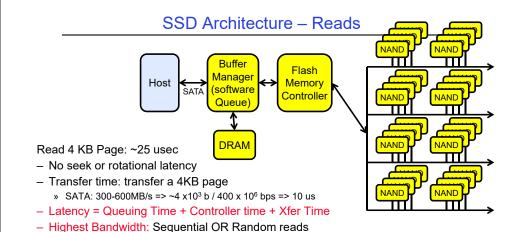
- · Like a normal transistor but:
 - Has a floating gate that can hold charge
 - To write: raise or lower wordline high enough to cause charges to tunnel
 - To read: turn on wordline as if normal transistor
 - » presence of charge changes threshold and thus measured current
- Two varieties:
 - NAND: denser, must be read and written in blocks
 - NOR: much less dense, fast to read and write
- V-NAND: 3D stacking (Samsung claims 1TB possible in 1 chip)

4/4/2023 Kubiatowicz CS162 © UCB Spring 2023 Lec 20.30

Flash Memory (Con't)



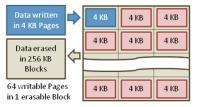
- Data read and written in page-sized chunks (e.g. 4K)
 - Cannot be addressed at byte level
 - Random access at block level for reads (no locality advantage)
 - Writing of new blocks handled in order (kinda like a log)
- Before writing, must be erased (256K block at a time)
 - Requires free-list management
 - CANNOT write over existing block (Copy-on-Write is normal case)



4/4/2023 Kubiatowicz CS162 © UCB Spring 2023 Lec 20.31 4/4/2023 Kubiatowicz CS162 © UCB Spring 2023 Lec 20.32

SSD Architecture – Writes

- Writing data is complex! (~200µs 1.7ms)
 - Can only write empty pages in a block
 - Erasing a block takes ~1.5ms
 - Controller maintains pool of empty blocks by coalescing used pages (read, erase, write), also reserves some % of capacity
- Rule of thumb: writes 10x reads, erasure 10x writes



Typical NAND Flash Pages and Blocks

https://en.wikipedia.org/wiki/Solid-state_drive

SSD Architecture - Writes

- SSDs provide same interface as HDDs to OS read and write chunk (4KB) at a time
- But can only overwrite data 256KB at a time!
- Why not just erase and rewrite new version of entire 256KB block?
 - Erasure is very slow (milliseconds)
 - Each block has a finite lifetime, can only be erased and rewritten about 10K times
 - Heavily used blocks likely to wear out quickly

4/4/2023 Kubiatowicz CS162 © UCB Spring 2023 Lec 20.33 4/4/2023 Kubiatowicz CS162 © UCB Spring 2023 Lec 20.34

Solution – Two Systems Principles

- Layer of Indirection
 - Maintain a Flash Translation Layer (FTL) in SSD
 - Map virtual block numbers (which OS uses) to physical page numbers (which flash mem. controller uses)
 - Can now freely relocate data w/o OS knowing
- 2. Copy on Write
 - Don't overwrite a page when OS updates its data
 - Instead, write new version in a free page
 - Update FTL mapping to point to new location

Flash Translation Layer

- No need to erase and rewrite entire 256KB block when making small modifications
- · SSD controller can assign mappings to spread workload across pages
 - Wear Levelling
- · What to do with old versions of pages?
 - Garbage Collection in background
 - Erase blocks with old pages, add to free list

4/4/2023 Kubiatowicz CS162 © UCB Spring 2023 Lec 20.35 4/4/2023 Kubiatowicz CS162 © UCB Spring 2023 Lec 20.36

Some "Current" (large) 3.5in SSDs

- Seagate Exos SSD: 15.36TB (2017)
 - Dual 12Gb/s interface
 - Seg reads 860MB/s
 - Sea writes 920MB/s
 - Random Reads (IOPS): 102K
 - Random Writes (IOPS): 15K
 - Price (Amazon): \$5495 (\$0.36/GB)
- Nimbus SSD: 100TB (2019)
 - Dual port: 12Gb/s interface
 - Seq reads/writes: 500MB/s
 - Random Read Ops (IOPS): 100K
 - Unlimited writes for 5 years!
 - Price: ~ \$40K? (\$0.4/GB)
 - » However, 50TB drive costs \$12500 (\$0.25/GB)





Lec 20.37 4/4/2023 Kubiatowicz CS162 © UCB Spring 2023 Lec 20.38

Amusing calculation: Is a full Kindle heavier than an empty one?

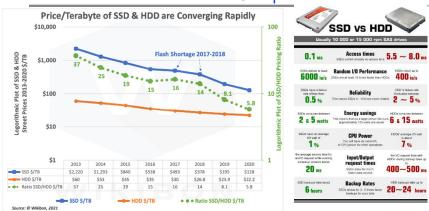
Kubiatowicz CS162 © UCB Spring 2023

- Actually, "Yes", but not by much
- Flash works by trapping electrons:
 - So, erased state lower energy than written state
- Assuming that:

4/4/2023

- Kindle has 4GB flash
- $-\frac{1}{2}$ of all bits in full Kindle are in high-energy state
- High-energy state about 10⁻¹⁵ joules higher
- Then: Full Kindle is 1 attogram (10⁻¹⁸gram) heavier (Using E = mc²)
- Of course, this is less than most sensitive scale can measure (it can measure 10⁻⁹ grams)
- Of course, this weight difference overwhelmed by battery discharge, weight from getting warm,
- Source: John Kubiatowicz (New York Times, Oct 24, 2011)

HDD vs. SSD Comparison



SSD prices drop faster than HDD

SSD Summary

- · Pros (vs. hard disk drives):
 - Low latency, high throughput (eliminate seek/rotational delay)
 - No moving parts:
 - » Very light weight, low power, silent, very shock insensitive
 - Read at memory speeds (limited by controller and I/O bus)
- Cons
 - Small storage (0.1-0.5x disk), expensive (3-20x disk)
 - » Hybrid alternative: combine small SSD with large HDD

4/4/2023 Kubiatowicz CS162 © UCB Spring 2023 Lec 20.49 4/4/2023 Kubiatowicz CS162 © UCB Spring 2023 Lec 20.40

SSD Summary

- · Pros (vs. hard disk drives):
 - Low latency, high throughput (eliminate seek/rotational delay)
 - No moving parts:
 - » Very light weight, low power, silent, very shock insensitive
 - Read at memory speeds (limited by controller and I/O bus

Cons

longer true!

- Small storage (0.1-0.5x disk), expensive to zero alony

 » Hybrid alternative: combine small SSD with large HDD
- Asymmetric block write performance: read pg/erase/write pg
 - » Controller garbage collection (GC) algorithms have major effect on performance
- Limited drive lifetime
 - » 1-10K writes/page for MLC NAND
 - » Avg failure rate is 6 years, life expectancy is 9-11 years
- · These are changing rapidly!


4/4/2023 Kubiatowicz CS162 © UCB Spring 2023

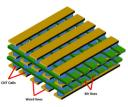
Conclusion (1/2)

- Notification mechanisms
 - Interrupts
 - Polling: Report results through status register that processor looks at periodically
- · Device drivers interface to I/O devices
 - Provide clean Read/Write interface to OS above
 - Manipulate devices through PIO, DMA & interrupt handling
 - Three types: block, character, and network
- Direct Memory Access (DMA)
 - Permit devices to directly access memory
 - Free up processor from transferring every byte

Nano-Tube Memory (NANTERO)







Crosspoint

- Yet another possibility: Nanotube memory
 - NanoTubes between two electrodes, slight conductivity difference between ones and zeros
 - No wearout!
- · Better than DRAM?
 - Speed of DRAM, no wearout, non-volatile!
 - Nantero promises 512Gb/dice for 8Tb/chip! (with 16 die stacking)

4/4/2023 Kubiatowicz CS162 ⊚ UCB Spring 2023 Lec 20.42

Conclusion (2/2)

- · Disk Performance:
 - Queuing time + Controller + Seek + Rotational + Transfer
 - Rotational latency: on average ½ rotation
 - Transfer time: spec of disk depends on rotation speed and bit storage density
- Devices have complex interaction and performance characteristics
 - Response time (Latency) = Queue + Overhead + Transfer
 - » Effective BW = BW * T/(S+T)
 - HDD: Queuing time + controller + seek + rotation + transfer
 - SSD: Queuing time + controller + transfer (erasure & wear)
- Systems (e.g., file system) designed to optimize performance and reliability
 - Relative to performance characteristics of underlying device
- Next time: Bursts & High Utilization introduce queuing delays
- Next time: Queuing Latency:
 - M/M/1 and M/G/1 queues: simplest to analyze
 - As utilization approaches 100%, latency $\rightarrow \infty$

 $T_{\rm g} = T_{\rm ser} \times \frac{1}{2} (1+C) \times \rho / (1-\rho)$

4/4/2023 Kubiatowicz CS162 © UCB Spring 2023 Lec 20.43 4/4/2023 Kubiatowicz CS162 © UCB Spring 2023 Lec 20.44

Lec 20.41