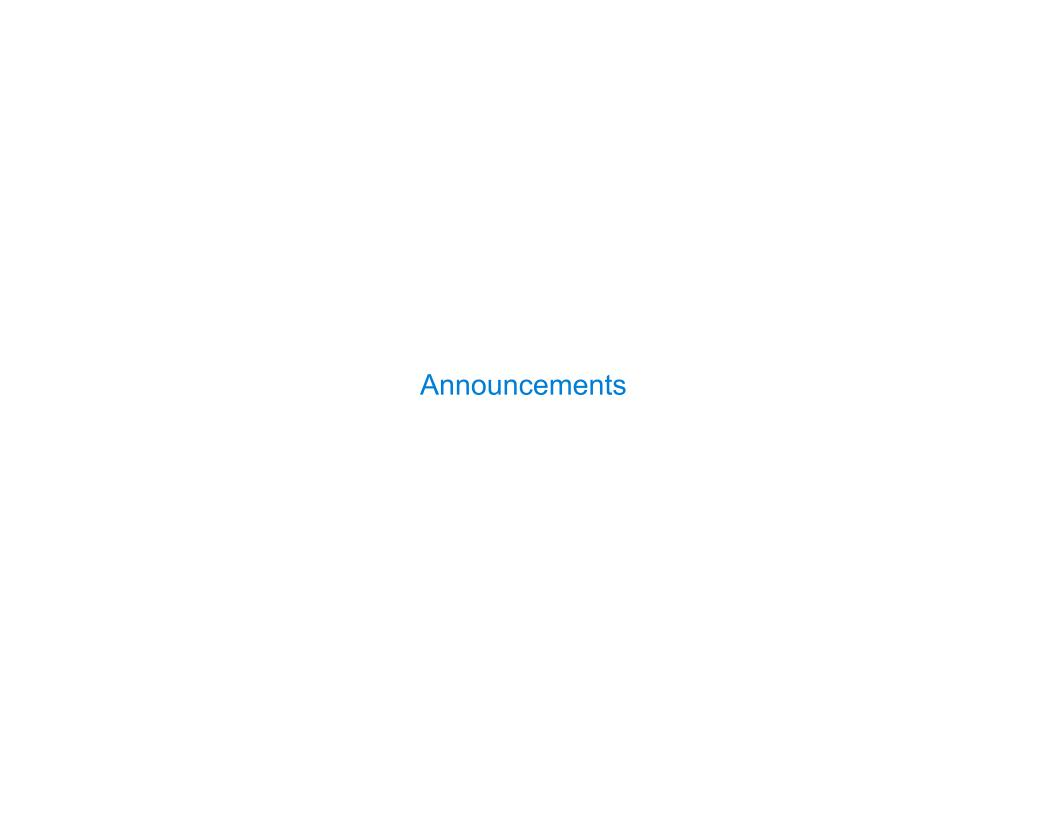
61A Lecture 3



Print and None

(Demo)

None Indicates that Nothing is Returned

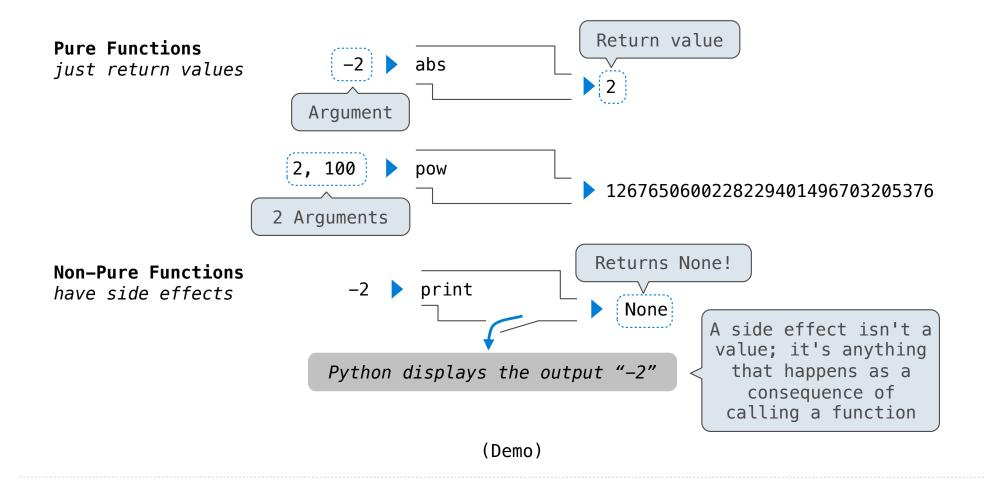
The special value None represents nothing in Python

A function that does not explicitly return a value will return None

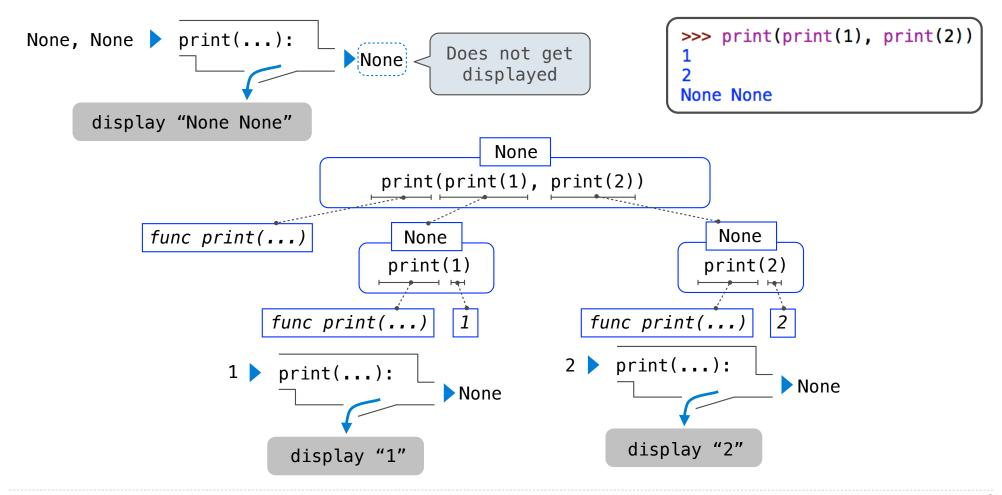
Careful: None is not displayed by the interpreter as the value of an expression

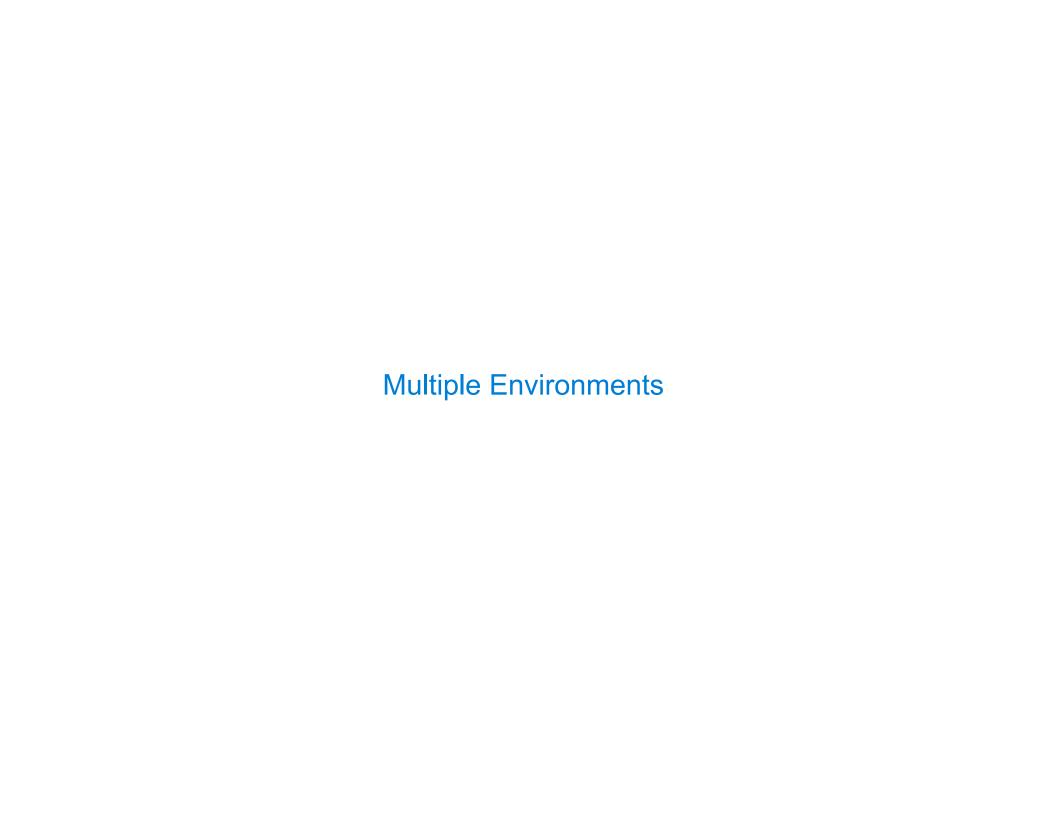
_

Pure Functions & Non-Pure Functions

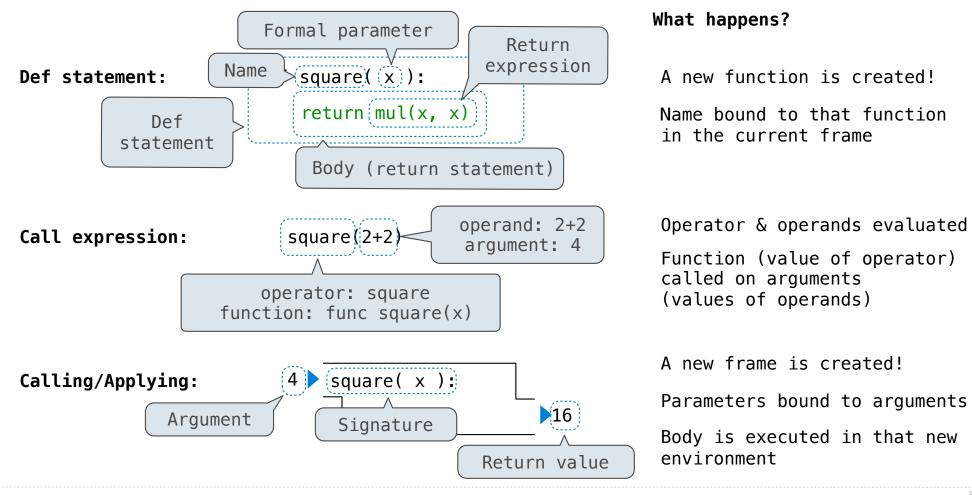


Nested Expressions with Print





Life Cycle of a User-Defined Function



O

Multiple Environments in One Diagram!

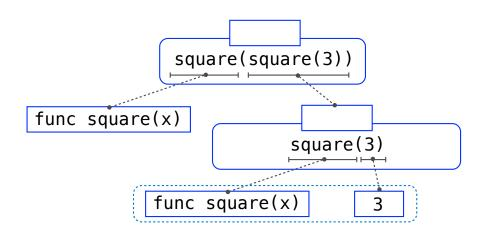
```
Global frame

func mul(...)

mul

func square(x) [parent=Global]

square
```



<u>Interactive Diagram</u>

Multiple Environments in One Diagram!

```
1 from operator import mul

→ 2 def square(x):
→ 3 return mul(x, x)
4 square(square(3))
```

```
Global frame

mul

mul

square

func mul(...)

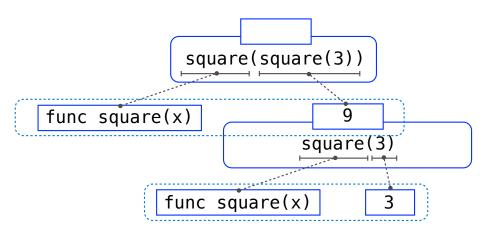
func square(x) [parent=Global]

x 3

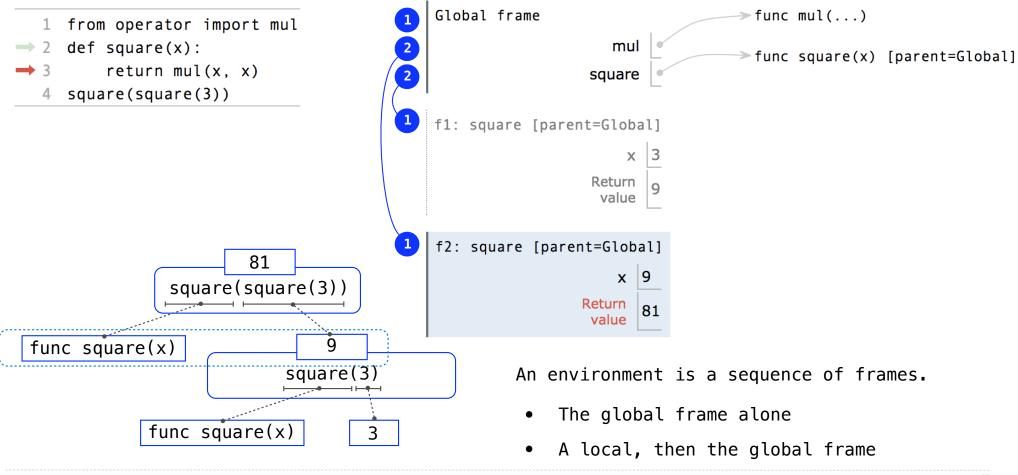
Return
value

yell

Return
value
```

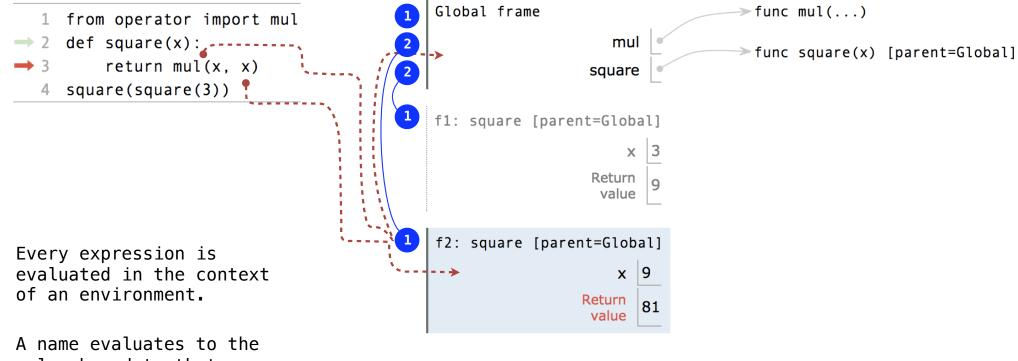


Multiple Environments in One Diagram!



<u>Interactive Diagram</u>

Names Have No Meaning Without Environments



A name evaluates to the value bound to that name in the earliest frame of the current environment in which that name is found.

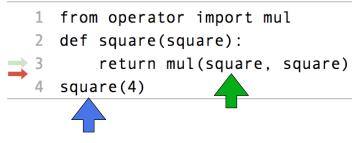
An environment is a sequence of frames.

- The global frame alone
- A local, then the global frame

<u>Interactive Diagram</u>

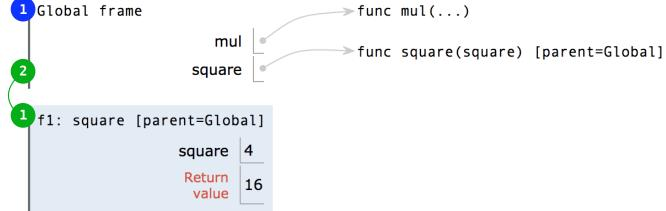
Names Have Different Meanings in Different Environments

A call expression and the body of the function being called are evaluated in different environments



Every expression is evaluated in the context of an environment.

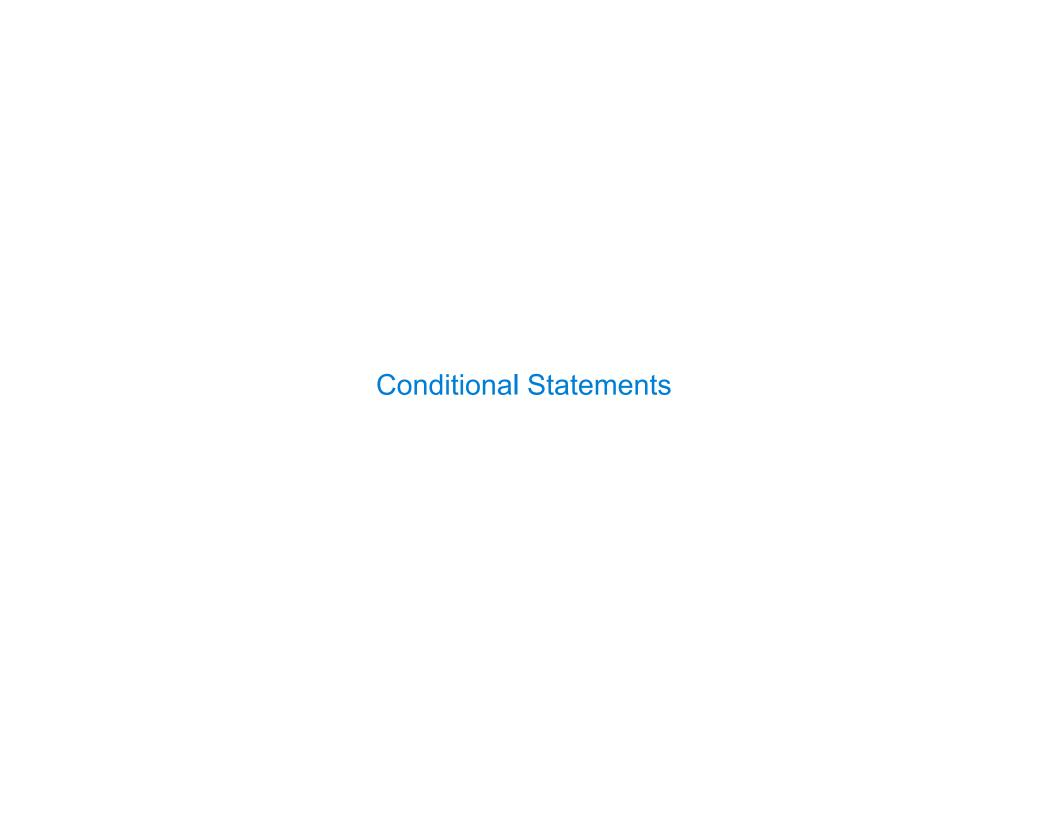
A name evaluates to the value bound to that name in the earliest frame of the current environment in which that name is found.



Miscellaneous Python Features

Division
Multiple Return Values
Source Files
Doctests
Default Arguments

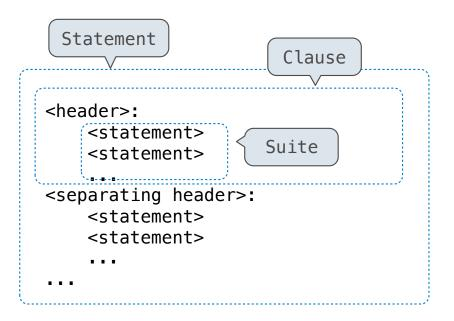
(Demo)



Statements

A **statement** is executed by the interpreter to perform an action

Compound statements:



The first header determines a statement's type

The header of a clause "controls" the suite that follows

def statements are compound statements

Compound Statements

Compound statements:

A suite is a sequence of statements

To "execute" a suite means to execute its sequence of statements, in order

Execution Rule for a sequence of statements:

- Execute the first statement
- Unless directed otherwise, execute the rest

Conditional Statements

(Demo)

```
def absolute_value(x):
    """Return the absolute value of x."""

if x < 0:
    return -x
elif x == 0:
    return 0
else:
    return x</pre>
```

Execution Rule for Conditional Statements:

Each clause is considered in order.

- 1. Evaluate the header's expression.
- 2. If it is a true value, execute the suite & skip the remaining clauses.

Syntax Tips:

- 1. Always starts with "if" clause.
- 2. Zero or more "elif" clauses.
- 3. Zero or one "else" clause, always at the end.

Boolean Contexts



George Boole

```
def absolute_value(x):
    """Return the absolute value of x."""
    if x < 0:
        return -x
    elif x == 0:
        return 0
    else:
        return x</pre>
```

Boolean Contexts




```
def absolute_value(x):
    """Return the absolute value of x."""
    if x < 0:
        return -x
    elif x == 0:
        return 0
    else:
        return x</pre>
```

George Boole

False values in Python: False, 0, '', None (more to come)

True values in Python: Anything else (True)

Read Section 1.5.4!



While Statements



George Boole

(Demo)

```
1 i, total = 0, 0
2 while i < 3:
3     i = i + 1
4     total = total + i</pre>
```

```
Global frame

i ※※※3
total ※※※6
```

Execution Rule for While Statements:

- 1. Evaluate the header's expression.
- 2. If it is a true value, execute the (whole) suite, then return to step 1.